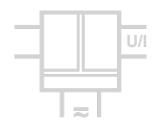
Potentiometer Transmitter DR 4310

Isolation and Conversion of Potentiometer Position Signals



The Potentiometer Transmitter DR 4310 is used for isolation and conversion of potentiometer position signals.

Due to the easy selection of the input and output ranges, the new universal power supply and the ultra-small housing the Isolation Amplifier is suitable for flexible use. High reliability and Protective Separation are further characteristics that make the DR 4310 unrivaled.

The order key allows you to select the desired input and output ranges to which the unit will be adjusted at the factory before delivery. These can be easily reconfigured at any time by means of DIP switch settings. Subsequent readjustment or measured range compensation can then be performed at the zero/scan potentiometers on the front panel. Also the cut-off frequency can be adapted to the measurement task by using the DIP Switch.

The small housing with 12.5 mm width saves space in your switch cabinet and facilitates by the practical plug-in screw terminal blocks the assembly. For range setting a simple housing unblocking is installed which makes it possible to reach easily all control elements on the mounting rail.

The new universal power pack for 20 ... 253 V AC/DC means the DR 4310 can be used anywhere in the world, with all mains power supplies. The unit's high efficiency contributes significantly to reducing the unit's own heat generation. This is reflected in extremely high reliability and long-term stability. A green LED on the front of the unit has been provided to monitor the power supply.

• Easy selection of input and output range

Input and output range for unipolar and bipolar signals can be easily set by using DIP switch

• Universal power supply for 20...253 V AC/DC

Applicable world-wide for all common supply voltages

• 3-port isolation

Protection against erroneous measurements due to parasitic voltages or ground loops

• Ultra small sized housing

12.5 mm housing with plug-in screw terminal blocks

• High bandwidth; high accuracy

No distortion; no falsification of measured signal

• Protective Separation

Protects service personnel and downstream devices against impermissibly high voltage

Maximum reliability

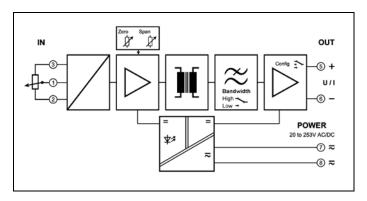
No maintenance costs

• 5 Years Warranty

Defects occurring within 5 years from delivery date shall be remedied free of charge at our plant (carriage and insurance paid by sender)



Block diagram



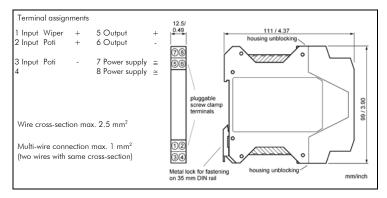




Technical Data

Input			
Input signals	Potentiometer 500 Ω 100 $k\Omega$		
Potentiometer connection	3 wire connection		
Input resistance	Approx. $10 \text{ M}\Omega$		
Output	Voltage Current		
Output signals	\pm 10 V 0 10 V 2 10 V \pm 20 mA 0 20 mA 4 20 mA		
(switch selectable)	\pm 5 V 0 5 V 1 5 V \pm 10 mA 0 10 mA 2 10 mA		
Load	\leq 10 mA (1 k Ω at 10 V) \leq 12 V (600 Ω at 20 mA)		
Linear transmission range	Unipolar: - 2 + 110 % bipolar: - 110 + 110 %		
Residual ripple	$< 10 \text{ mV}_{\text{rms}}$		
General Data			
Transmission error	< 0.1 % full scale		
Temperature coefficient ¹⁾	< 100 ppm/K		
Zero/Span compensation	Start value: 0 - 20 %; End value: 80 - 100 %		
	Minimum span: 80 %		
Cut-off frequency -3 dB (switchable)	10 kHz 30 Hz		
Response time T ₉₉	80 μs 20 ms		
Test voltage	4 kV AC, 50 Hz, 1 min. Input against output against power supply		
Working voltage ²⁾ (Basic Insulation)	600 V AC/DC for overvoltage category II and pollution degree 2 acc. to EN 61010-1		
Protection against electrical shock ²⁾	Protective separation according to EN 61140 by reinforced insulation in accordance with EN 61010-1 up to 300 V AC/DC for overvoltage category II and pollution degree 2 between all circuits		
Ambient temperature	Operation - 20 to + 70 °C (- 4 to + 158 °F)		
	Transport and storage $-35 \text{ to} + 85 ^{\circ}\text{C}$ (-31 to + 185 $^{\circ}\text{F}$)		
Power supply	20 253 V AC/DC AC 48 62 Hz, approx. 2 VA		
	DC approx. 1.0 W		
EMC ³⁾	EN 61326-1		
Construction	12.5 mm (0.49") housing, protection class IP 20, mounting on 35 mm DIN rail acc. to EN 60715		
Weight	Approx. 100 g		

Dimensions



Subject to change!

Product line

Devices	Order No.
Potentiometer Transmitter, configurable	DR 4310 AG

¹⁾ Average TC related to full scale value in specified operating temperature range, reference temperature 23 °C
2) For applications with high working voltages, ensure there is sufficient spacing or isolation from neighboring devices and protection against electric shocks.
3) Minor deviations possible during interference